## NAYLOR PLASTICS

Made in the UK

Excellent Construction Products



## **Naylor**

Plastics Product Guide

email: sales@naylor.co.uk web: www.naylor.co.uk









# Contents

Introduction to Naylor	3
Sustainability	4
MetroDrain	5
Applications	6
MetroDrain	7
N-Drain	7
Gullies and accessories	10
MetroDuct introduction	11
MetroDuct	12
MetroDuct accessories	16
Metro access chambers	17
Metro Genus access chambers	20
Covers and frames	22
Land drainage	23
Crop conditioning	24
Environmental products	25
Deliveries	29
Other Naylor products	31
























# Introduction to Naylor

Now exceeding 125 years in manufacturing, Naylor Plastics have an enduring reputation throughout the UK for producing high quality plastic pipe systems, together with associated products for building, construction, utility and general infrastructure markets.



























# Sustainability

- Use of Recycled Material



Naylor is one of the UK's large user of recycled HDPE: recycled/reprocessed materials are incorporated into our products where possible and technically permissible without compromising quality:

- inbound materials are subject to stringent quality to ensure that the quality of finished goods is not compromised
- internal mixing and blending procedures are controlled and maintained

Source materials are primarily:

- Post industrial produced as an industrial byproduct or waste
- Reprocessed waste any scrap product produced by our operations is granulated and the resultant material reused

Use of recycled material:	MetroDrain	N-Drain
DN 150	<b>—</b>	<b>*</b>
DN 225	<b>√</b>	$\checkmark$
DN 300	<b>√</b>	<b>√</b>
DN 375		$\checkmark$
DN 450		<b>√</b>
DN 600		<b>√</b>
DN 750		
DN 900		
DN 1050	<b>✓</b>	



Premium Drainage System



## Why Naylor MetroDrain?

A range of High Density Polyethelene high performance twin wall pipes designed for use with all non-pressure, surface and sub-surface storm water drainage applications.

- Smooth bore for superior hydraulic flow
- Corrugated outer wall for additional strength
- Available in filter, perforated or half perforated configurations
- SN6
- HAPAS approved by British Board of Agrément approved
- Less brittle, less vulnerable to crack propagation
- Use of recycled materials
- Up to 6% of the weight of traditional concrete product
- Lightweight product easier transport, handling & installation
- Recognised alternative to concrete and clayware pipes
- High strength and durability
- Excellent resistance to differential ground settlement
- Minimal jointing compared with traditional materials
- Easily cut to required lengths





Nominal ID (mm)	Pipe	Pipe Stiffness (ISO9969)
100	N-Drain	SN4
150	MetroDrain & N-Drain	SN6 & SN4
225	MetroDrain & N-Drain	SN6 & SN4
300	MetroDrain & N-Drain	SN6 & SN4
375	MetroDrain & N-Drain	SN6 & SN4
450	MetroDrain & N-Drain	SN6 & SN4
600	MetroDrain & N-Drain	SN6 & SN4
750	MetroDrain	SN6
900	MetroDrain	SN6
1050	MetroDrain	SN6*

\*not covered by BBA















# Applications



The MetroDrain Premium Drainage system has been specified and installed on many civil engineering and construction projects.

#### **Highway Drainage**

Naylor MetroDrain is suitable for the collection and disposal of surface and sub-surface storm water. The product meets the specific requirements of the Highways Agency Manual of Contract Documents for Highway Works and is an approved alternative to the products in Table 5/1 of the Specification for Highway Works.

MetroDrain products can be adopted under the Highways Act (1980).

#### **Building Drainage**

The Naylor MetroDrain Premium Drainage System is suitable for non-adopted surface water drains.

BBA Certificate No: 09/H145

# 

MetroDrain



N-Drain















#### Environmental

MetroDrain is ideally suited for use in environmental systems:

- Pump and sampling chambers
- Catchpits
- Soakaways
- Stormwater attenuation
- Manholes

#### **Applications**

- Agricultural (N-Drain)
- Highways
- CIR Infastructure
- Rail
- Sports Facilities/Stadiums
- Landfill
- Ports (Sea and Air)

HDPE Premium Twin Wall Carrier/Filter Drainage System













#### **MetroDrain Pipes**

#### Unperforated/plain ended

· · · · · · · · · · · · · · · · · · ·						
ID (mm)	Nom OD (mm)	Length (m)	Pack Qty.	Nom Wt. kg/m	Code	Certification
100*	117	6	85	0.63	71107	-
150	173	6	33	1.4	71302	BBA
225	265	6	14	3	71303	BBA
300	353	6	9	5	71304	BBA
375	432	6	5	7.4	71305	BBA
450	518	6	4	10.8	71306	BBA
600	692	6	28/Load	18.6	71307	BBA
750	860	6	18/load	27.5	71358	BBA
900	1034	6	8/load	40	71359	BBA
1050	1189	6	8/load	52	71360	-

#### Unperforated/socketed

750	918‡	6	18/load	28	71311	BBA
900	1093‡	6	8/load	40	71321	BBA
1050	1255‡	6	8/load	52	71328	-

‡Nominal OD including socket

#### Perforated/plain ended

ID (mm)	Nom OD (mm)	Length (m)	Pack Qty.	Nom Wt. kg/m	Code	Certification
100*	117	6	85	0.63	71108	-
150	173	6	33	1.4	71312	BBA
225	265	6	14	3	71313	BBA
300	353	6	9	5	71314	BBA
375	432	6	5	7.4	71315	BBA
450	518	6	4	10.8	71316	BBA
600	692	6	28/Load	18.6	71317	BBA
750	860	6	18/load	27.5	71361	BBA
900	1034	6	8/load	40	71137	BBA
1050	1189	6	8/load	52	71166	-

#### Perforated/socketed

750	918‡	6	18/load	28	71319	BBA
900	1093‡	6	8/load	40	71320	BBA
1050	1255‡	6	8/load	52	71329	-

‡Nominal OD including socket

#### Half Perforated/plain ended

ID (mm)	Nom OD (mm)	Length (m)	Pack Qty.	Nom Wt. kg/m	Code	Certification	
100*	117	6	85	0.63	-	-	
150	173	6	33	1.4	71322	BBA	
225	265	6	14	3	71323	BBA	
300	353	6	9	5	71324	BBA	
375	432	6	5	7.4	71375	BBA	
450	518	6	4	10.8	71376	BBA	
600	692	6	28/Load	18.6	71377	BBA	
750†	860	6	18/load	27.5	71126	BBA	
900†	1034	6	8/load	40	71155	BBA	
1050†	1189	6	8/load	52	71183	-	

#### Half Perforated/socketed

Tian I difference (Cooketea						
750	918‡	6	18/load	28	71318	BBA
900	1093‡	6	8/load	40	71327	BBA
1050	1255±	6	8/load	52	71330	-

‡Nominal OD including socket

HDPE Agricultural Twin Wall Carrier/Filter Drainage System

#### **N-Drain Pipes**

#### Unperforated/plain ended

ID (mm)	Nom OD (mm)	Length (m)	Pack Qty.	Nom Wt. kg/m	Code
100	117	6	85	0.63	71107
150	173	6	33	1.18	71260
225	267	6	14	2.52	71076
300	354	6	9	3.9	71075
375	433	6	5	5.59	71117
450	521	6	4	9.1	71118
600	695	6	28/Load	17.05	71093

#### Perforated/plain ended

ID (mm)	Nom OD (mm)	Length (m)	Pack Qty.	Nom Wt. kg/m	Code
100	117	6	85	0.63	71108
150	173	6	33	1.18	71259
225	267	6	14	2.52	71080
300	354	6	9	3.9	71079
375	433	6	5	5.59	71119
450	521	6	4	9.1	71120
600	695	6	28/Load	17.05	71121

<sup>\*</sup>Half Perforated subject to minimum quantities and lead time.

For N-Drain couplings, sealing rings and fittings see MetroDrain range

HDPE Premium Twin Wall Carrier/Filter Drainage System

















MetroDrai	nBends				
ID (mm)	Bend°	Code	Certification		
100*	111/4	71401	-		
100*	221/2	71402	-		
100*	45	71403	-		
100*	90	71404	-		
150	111/4	71502	BBA		
150	221/2	71512	BBA		
150	45	71522	BBA		
150	90	71532	BBA		
225	111/4	71503	BBA		
225	221/2	71513	BBA		
225	45	71523	BBA		
225	90	71533	BBA		
300	111/4	71504	BBA		
300	221/2	71514	BBA		
300	45	71524	BBA		
300	90	71534	BBA		
375	111/4	71505	BBA		
375	221/2	71515	BBA		
375	45	71525	BBA		
375	90	71535	BBA		
450	111/4	71506	BBA		
450	221/2	71516	BBA		
450	45	71526	BBA		
450	90	71536	BBA		
600	111/4	71507	BBA		
600	221/2	71517	BBA		
600	45	71527	BBA		
600	90	71537	BBA		
<u>†750</u>	111/4	71508			
<u>†750</u>	221/2	71518			
<u>†750</u>	45	71528			
<u>†750</u>	90	71538			
<u>†900</u>	111/4	71509			
	221/2	71519			
	45	71529			
	90	71539			
†1050	111/4	71510			
†1050	22½	71520			
†1050	45	71530			
†1050	90	71540			

† Plain ended. Requires sealing rings on all sealed systems.

#### **MetroDrain Junctions**

#### 90° Junctions/socketed

oo ounonono, cocinata			
Description	Code	Certification	
Т	71406	-	
T	71606	BBA	
T	71614	BBA	
T	71616	BBA	
T	71624	BBA	
T	71626	BBA	
T	71628	BBA	
T	71634	BBA	
T	71636	BBA	
T	71638	BBA	
T	71640	BBA	
T	71644	BBA	
T	71646	BBA	
T	71648	BBA	
T	71650	BBA	
T	71652	BBA	
T	71664	BBA	
T	71666	BBA	
T	71668	BBA	
T	71670	BBA	
T	71672	BBA	
T	71674	BBA	
	Description  T T T T T T T T T T T T T T T T T T	Description         Code           T         71406           T         71606           T         71614           T         71616           T         71624           T         71628           T         71638           T         71638           T         71638           T         71640           T         71644           T         71646           T         71650           T         71664           T         71664           T         71666           T         71668           T         71670           T         71672	

Junctions continued in next column
Requires sealing rings on all sealed systems. 100\* is N-Drain only.

#### **MetroDrain Junctions** continued

#### 90° Junctions/plain ended\*

ID (mm)	Description	Code	Certification
750 x 150	Т	71834	n/a
750 x 225	T	71836	n/a
750 x 300	T	71838	n/a
750 x 375	T	71840	n/a
750 x 450	T	71842	n/a
750 x 600	T	71844	n/a
750 x 750	T	71846	n/a
900 x 150	T	71854	n/a
900 x 225	T	71856	n/a
900 x 300	T	71858	n/a
900 x 375	T	71860	n/a
900 x 450	T	71862	n/a
900 x 600	T	71864	n/a
900 x 750	T	71866	n/a
900 x 900	T	71868	n/a
1050 x 150	T	71884	n/a
1050 x 225	T	71886	n/a
1050 x 300	T	71888	n/a
1050 x 375	T	71890	n/a
1050 x 450	T	71892	n/a
1050 x 600	T	71894	n/a
1050 x 750	T	71896	n/a
1050 x 900	T	71898	n/a
1050 x 1050	T	71900	n/a

Requires sealing rings on all sealed systems/couplers.

#### **MetroDrain Junctions**

#### 45° Junctions/socketed

		1	
ID (mm)	Description	Code	Certification
100 x 100*	Υ	-	-
150 x 150	Υ	71605	BBA
225 x 150	Υ	71613	BBA
225 x 225	Y	71615	BBA
300 x 150	Y	71623	BBA
300 x 225	Υ	71625	BBA
300 x 300	Υ	71627	BBA
375 x 150*	Y	71633	BBA
375 x 225*	Y	71635	BBA
375 x 300*	Y	71637	BBA
375 x 375*	Υ	71639	BBA
450 x 150*	Y	71643	BBA
450 x 225*	Y	71645	BBA
450 x 300*	Y	71647	BBA
450 x 375*	Y	71649	BBA
450 x 450*	Υ	71651	BBA
600 x 150*	Υ	71663	BBA
600 x 225*	Y	71665	BBA
600 x 300*	Y	71667	BBA
600 x 375*	Υ	71669	BBA
600 x 450*	Υ	71671	BBA
600 x 600*	Υ	71673	BBA
45° Junctions	s/plain ended		
		=1000	

45° Junctions/plain ended					
750 x 150	Υ	71833	n/a		
750 x 225	Υ	71835	n/a		
750 x 300	Y	71837	n/a		
750 x 375	Y	71839	n/a		
750 x 450	Y	71841	n/a		
750 x 600	Y	71843	n/a		
750 x 750	Y	71845	n/a		
900 x 150	Y	71853	n/a		
900 x 225	Y	71855	n/a		
900 x 300	Y	71857	n/a		
900 x 375	Y	71859	n/a		
900 x 450	Y	71861	n/a		
900 x 600	Υ	71863	n/a		

Junctions continued in next column Requires sealing rings on all sealed systems/couplers.  $100^{\star}$  is N-Drain only.

HDPE Premium Twin Wall Carrier/Filter Drainage System
















#### MetroDrain Junctions continued

45° Junctions/plain ended

ID (mm)	Description	Code	Certification
900 x 750	Y	71865	n/a
900 x 900	Y	71867	n/a
1050 x 150	Y	71883	n/a
1050 x 225	Y	71885	n/a
1050 x 300	Y	71887	n/a
1050 x 375	Y	71889	n/a
1050 x 450	Y	71891	n/a
1050 x 600	Y	71893	n/a
1050 x 750	Y	71895	n/a
1050 x 900	Y	71897	n/a
1050 x 1050	Y	71899	n/a

Requires sealing rings on all sealed systems.



$\sim$	-		+~	ᆈ
$\circ$	C	ke	ιe	u

	<del>-</del>
ID (mm)	Code
225 x 150	71703
300 x 150	71705
300 x 225	71706
375 x 150	71708
375 x 225	71709
375 x 300	71710
450 x 150	71712
450 x 225	71713
450 x 300	71714
450 x 375	71715
600 x 150	71717
600 x 225	71718
600 x 300	71719
600 x 375	71720
600 x 450	71721
750 x 150	71742
750 x 225	71743
750 x 300	71744
750 x 375	71745
750 x 450	71746
750 x 600	71747
900 x 150	71752
900 x 225	71753
900 x 300	71754
900 x 375	71755
900 x 450	71756
900 x 600	71757
900 x 750	71758
1050 x 150	71772
1050 x 225	71773
1050 x 300	71774
1050 x 375	71775
1050 x 450	71776
1050 x 600	71777
1050 x 750	71778
1050 x 900	71779
B	

Requires sealing rings on all sealed systems.

#### **MetroDrain Couplings**

ID (mm)	Pallet Qty.	Dimension mm A	Code	Certification
100*	400	-	71085	-
150	200	176	71332	BBA
225	96	284	71333	BBA
300	45	353	71334	BBA
375	25	330	71335	BBA
450	20	396	71336	BBA
600	12	485	71337	BBA
750	2	700	71045	BBA
900	2	800	71047	Pending
1050	2	900	71050	_

One coupling and two seals are required per joint if coupling used. 100\* is N-Drain Couplings only

#### MetroDrain Sealing Rings



		J J =		
ID (mm)	Material	Pack Qty.	Code	Certification
100*	EPDM	1	71001	-
150	EPDM	1	71342	BBA
225	EPDM	1	71343	BBA
300	EPDM	1	71344	BBA
375	EPDM	1	71345	BBA
450	EPDM	1	71346	BBA
600	EPDM	1	71347	BBA
750	EPDM	1	71099	BBA
900	EPDM	1	71102	BBA
1050	EPDM	1	71104	-

Two seals are required per joint 100\* is N-Drain Sealing Rings only

#### Lubricant



Size (K	g)	Code
1.0		50001
2.5		50002
DN Pine Size	100 150	225 300 375 450 600 750 900 1050

Average No. of Joints per Kg. 100 50 30 24 15 10 8 5 3 2
Suitable for all types of push fit gravity pipe systems. We cannot guarantee the performance of the product if Naylor Lubricant is not used.

# Gullies/Accessories

















#### **Ribbed Road Gullies**

All Plastic HDPE Gullies are supplied complete with internal trap and rodding eye. Supplied into stock in pack quantities only. 100% recycled.

Pack Qty.	DN Internal (Nominal)	Internal Depth (Nominal)	DN Outlet (Nominal)	Code
20	450	900	178	67003
20	450	900	160	67004
20	450	750	160	67005
20	450	750	178	67009
30	375	750	178	67002



# Yard Gully

Supplied into stock in pack quantities only. 100% recycled.

Pack Qty.	Dia. (mm)	H (mm)	DN	Code
30	300	600	110	67006



ı	Pallet Qty.	Code

67011

67008

178 Single wall Supplied in coils.

Dia. (mm)

160

**Gully Connection Pipe** 

#### **Outlet Adaptor**

OD (mm)	Code	Box Qty.
160/178*	67012	20
*Beversible		

178mm OD 178mm OD 178mm OD 160mm OD 160mm OD 160mm OD 160mm OD 178mm OD 150mm ID 150mm ID 150mm ID 150mm ID Iwinwali
Ultra-Rib
Clayware
Quantum
PVC-u
Land Drain
Gully Connection Pipe
Gully Connection Pipe 160mm Outlet Connects to 160mm OD 160mm OD 160mm OD 160mm OD Quantum PVC-u 150mm ID 178mm Outlet Connects to Land Drain Gully Connection Pipe

#### **Adaptor Coupling**

OD (mm)	Code	Box Qty.
170/170	71700	

Fabrications

Length (m)

25

A comprehensive fabrication service is available producing complementary items such as bespoke catchpits,

manholes, fittings and flow control chambers etc.

Please contact sales office for







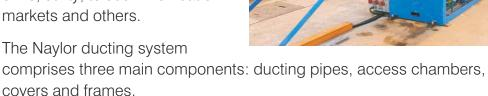
10

# Naylor MetroDuct



## Introduction

Naylor offer a technically advanced and comprehensive range of ducting systems. With production facilities in both England and Scotland we are well placed to meet the needs of civils, utility, telecommunication markets and others.



Naylor 50-150mm ducting is manufactured to BBA and BS EN61386 as required by the Highways Agency.











































#### NJUG Colour Coding

All MetroDuct Twin Wall Pipes up to 150mm Manufactured to BS EN 61386

	と 1 年 1 年 1 日 1 日 1 日 1 日 1 日 1 日 1 日 1 日
Colour	Application
Black/Red	Electricity/Power
Orange	Street Lighting/Traffic Signal
Purple	Motorway Communication/
	Street Lighting (Scotland)
Yellow	Gas
Blue	Water
Green	CCTV
Grey	Telecommunications

#### Above 150mm manufactured in accordance to BS EN 61386

#### MetroDuct - Twin Wall - Electric Blac

#### **Heavy Duty HDPE Twin Wall Ducting**

printed - Electric Cable Duct

ID/OD (mm)	Length (m)	Pack Qty.	Code	Certification
94/110	6	100	29120	BBA
100/120	6	85	29278	BBA
125/145	6	72	29111	BBA
137/160	6	33	29119	BBA
150/178	6	33	29112	BBA
100/120	3	85	29208	BBA
125/145	3	72	29273	BBA
150/178	3	33	29275	BBA
100/120	2	85	29347	BBA
125/145	2	72	29199	BBA
150/178	2	33	29209	BBA

## MetroDuct - Twin Wall Split Duct

C/W Dowels or ties as appropriate.

ID/OD (mm)	Length (m)	Pack Qty.	Code
94/110	1	100	29285
100/120	1	85	29080
125/145	1	72	29210
150/178	1	33	29121
94/110	3	100	29070
100/120	3	85	29081
125/145	3	72	29242
150/178	3	33	29223

Made to order, subject to a lead time.

# MetroDuct - Twin Wall - Unmarked

#### **HDPE Twinwall Ducting**

ID/OD (mm)	Length (m)	Pack Qty.	Code	Certification
94/110*	6	100	29450	BBA
100/120*	6	85	29451	BBA
125/145*	6	72	29452	BBA
137/160*	6	33	29453	BBA
150/178*	6	33	29454	BBA

<sup>\*</sup>Subject to minimum order quantity and lead time.

#### MetroDuct Sealed System

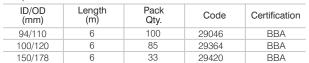
Motorway Communications/Power

Diagnatian Enada					
ID/OD (mm)	Length (m)	Pack Qty.	Code		
94/110+	6	100	29007		
100/120+	6	85	29388		
150/178+	6	33	29370		

For sealed system 2 sealing rings required per 6m length.


#### **MetroDuct Sealed System**

## Motorway Communications Purple Plain Ended



For sealed system 2 sealing rings required per 6m length

#### MetroDuct Sealed System Couplings



#### **MetroDuct Twin Wall Coiled Ducting**

**HDPE/MDPE Twinwall Ducting** 

Printed - Flectric Cable Duct

ID/OD (mm)	Length (m)	Colour	Pallet Qty.	Code	Certification
32/40	50	Black	-	29020	BS
40/50	50	Black	-	29265	BS
50/63	50	Black	8	29113	BS
75/90	50	Black	-	29266	BS
94/110	50	Black	5	29267	BS
137/160	25	Black	7	29268	BS
137/160	50	Black	4	29092	BS

Coils supplied with pre-installed draw string and coupling.

#### **Class 2 Twin Wall Cable Duct**

#### Fully compliant with ENATS 12/24 Issue 2007/8

, ,				
ID/OD (mm)	Length (m)	Pack Qty.	Code	Certification
100/120	6	85	29516	ENATS 12/24
100/120	3	85	29513	ENATS 12/24
100/120	2	85	29512	ENATS 12/24
100/120	1	85	29511	ENATS 12/24
125/145	6	72	29616	ENATS 12/24
125/145	3	72	29613	ENATS 12/24
125/145	2	72	29612	ENATS 12/24
125/145	1	72	29611	ENATS 12/24
150/178	6	33	29716	ENATS 12/24
150/178	3	33	29713	ENATS 12/24
150/178	2	33	29712	ENATS 12/24
150/178	1	33	25711	ENATS 12/24

Supplied with one coupling per length.

<sup>\*</sup> Subject to minimum order quantity and lead time.

<sup>\*</sup> Subject to minimum order quantity and lead time.

















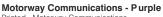
#### **MetroDuct Twin Wall**

Motorway Communication - Purple Printed - Motorway Communications

ID/OD (mm)	Length (m)	Pack Qty.	Code	Certification
94/110	6	100	29043	BBA
100/120	6	85	29200	BBA
137/160	6	33	29249	BBA
150/178	6	33	29059	BBA

Supplied with one coupling per length.

## MetroDuct Twin Wall Coiled Ducting



Printed - Motorway Communications

ID/OD (mm)	Length (m)	Pallet Qty.	Code	Certification
50/63	50	8	29279	BS
94/110	50	5	29280	BS
137/160*	50	4	29019	BS

#### **MetroDuct Twin Wall**

#### Street Lighting/Traffic Signal or Plain - Orange

ID/OD (mm)	Length (m)	Marked	Pack Qty.	Code	Certification
50/63*	6	SL	158	29087	BBA
50/63*	6	TS	158	29086	BBA
94/110	6	SL	100	29085	BBA
94/110	6	TS	100	29084	BBA
94/110	6	Plain	100	29042	BBA
100/120*	6	SL	85	29083	BBA
100/120*	6	TS	85	29082	BBA
100/120*	6	Plain	85	29052	BBA
137/160*	6	SL	33	29198	BBA
137/160*	6	TS	33	29189	BBA
137/160*	6	Plain	33	29197	BBA
150/178	6	SL	33	29061	BBA
150/178	6	TS	33	29356	BBA
150/178*	6	Plain	33	29357	BBA

## MetroDuct Twin Wall Coiled Ducting



<sup>\*</sup>Subject to minimum order quantity and lead time.

#### Metro Twin Wall Utility Ducting

#### Yellow

ICHOW				
ID/OD (mm)	Length (m)	Pack Qty.	Code	Certification
94/110	6	100	29045	BBA
100/120*	6	85	29349	BBA
137/160	6	33	29244	BBA
150/178	6	33	29358	BBA
225/266+	6	14	29411	-
300/353+	6	9	29412	-
450/518	6	4	29437	-

Blue				
ID/OD (mm)	Length (m)	Pack Qty.	Code	Certification
94/110	6	100	29110	BBA
100/120*	6	85	29350	BBA
137/160	6	33	29241	BBA
150/178	6	33	29355	BBA
225/266+	6	14	29413	-
300/353+	6	9	29414	-
450/51Q	6	1	20/12/	

#### Green - CCTV Printed

Green - CC1	V Printed			and the same of th
ID/OD (mm)	Length (m)	Pack Qty.	Code	Certification
94/110	6	100	29281	BBA
100/120*	6	85	29351	BBA
137/160*	6	33	29250	BBA
150/178	6	33	29359	BBA

#### **Grey - Telecommunications**

ID/OD (mm)	Length (m)	Pack Qty.	Code	Certification
94/110*	6	100	29238	BBA
150/178*	6	33	29396	BBA

Red - unprinte	ed*			
ID/OD (mm)	Length (m)	Pack Qty.	Code	Certification
94/110*	6	100	29170	BBA

Supplied with one coupling per length.

- \* Subject to minimum order quantity and lead time.
- + Please Note: Pipe supplied plain ended order couplings separately.

















#### MetroCoil Single Wall **Ducting**

Yellow Perforated Gas Duct Pipe Kitemarked to BS4962

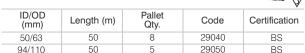
				•
OD (mm)	Length (m)	Pallet Qty.	Code	Certification
60	50	8	68075	BS
60	150	5	68074	BS
80	25	9	68073	BS
80	50	7	68072	BS
80	100	4	68071	BS
100	25	7	68070	BS
100	50	6	68069	BS
100	100	4	68068	BS
160	50	4	68066	BS





#### **MetroDuct Twin Wall Utility Ducting**







Blue
------

Green

ID/OD (mm)	Length (m)	Pallet Qty.	Code	Certification
40/50	50	-	29026	BS
50/63	50	8	29039	BS
94/110	50	5	29049	BS



areen				
ID/OD (mm)	Length (m)	Pallet Qty.	Code	Certification
50/63	50	8	29094	BS
94/110	50	5	29171	BS

Coils supplied with pre-installed draw string and coupling. Other colours available subject to a minimum order quantity and lead time.

## Couplings



OD (mm)	Bag Qty.	Code
40	-	29161
50	-	29167
63	2000	29104
90	-	29103
110	400	29225
120	400	29101
145	250	29100
160	200	29099
178	200	29098

#### **Sealing Rings**

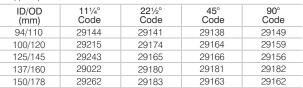
Black as standard

Diameter (mm)	Code
110	29107
120	29115
160	29106
178	29117

For sealed system 2 sealing rings required per 6m length.

## **Twin Wall Bends**

Supplied plain ended. Black as standard.



Order couplings separately.

















## **MetroCoil Single Wall Ducting**

Street Lighting Scotland - Purple

	OD (mm)	Length (m)	Colour	Code	
Ī	35	25	Purple	M68027	
Ī	63	100	Purple	M68006	
	105	40	Purple	M68001	
ĺ	163	30	Purple	M68110	

#### **General Purpose Duct**

Dia (in)	Nom Dia (mm)	Pack Qty	Code
2	54	369	30052
3	88.9	125	30053
4	114	76	30054
6	168	39	30055
8	200	25	30056

6 Metre lengths.

Lightweight applications only. Check suitability before installation. NB. Requires adequate protection during installation.

#### **MetroSmooth Duct**

#### Street Lighting/Traffic Signal

ID/OD (mm)	Description	WT (mm)	Pack Qty	Code
53/63*	Street Lighting	5	288	38028
97/107	Street Lighting	5	76	38091
53/63*	Traffic Signal	5	288	38059
97/107	Traffic Signal	5	76	38030

Supplied with a coupler. Extra couplings to be ordered separately.

\*Subject to minimum order quantity and lead time.

## **General Purpose Duct Bends**

Dia (in)	Dia (mm)	Bag Qty	11¼° Code	22½° Code	45° Code	90° Code
2	54	50	36054	36058	36071	36073
3	88.9	15	36053	36057	36078	36074
4	114	10	36052	36056	36079	36075
6	168	2	36051	36055	36080	36076
8	200	1	-	-	36081	36077

Supplied into stock in bag quantities only.

#### **MetroSmooth Couplings**

ID/OD (mm)	Code
53/63	38007
97/107	38042

### MetroSmooth **Electric Cable Duct**

Electific Subject Buch			
ID/OD (mm)	WT (mm)	Length (m)	Code
32/37	2.5	25	38020
32/37	2.5	50	38023
32/37	2.5	100	38024
38/44	3	25	38021
38/44	3	50	38025
38/44	3	100	38026
50/60	5	25	38033
50/60	5	50	38034

HDPE Smooth internal and external. Colour Black. Coils supplied plain ended and couplers can be made to special order and a minimum order quantity applies.

#### **General Purpose Duct Connectors**

Back Schillestore			
Dia. (in)	Dia. (mm)	Bag Qty	Code
2	54	100	36050
3	88.9	50	36049
4	114	50	36048
6	168	25	36047
8	200	1	36046

Supplied into stock in bag quantities only.

# MetroDuct Accessories

















Duct Spacer		
Description	Size (mm)	Code
4 Way	110	29230
4 Way	120	29375
4 Way	150 (178)	29399
6 Way	110	29228
6 Way	150 (178)	29231
8 Way	150 (178)	29235

End Caps	
Diameter (mm)	Code
63	29131
90*	29130
110	29129
120	29128
145	29127
160	29126
178	29168

<sup>\*</sup>Subject to minimum order quantity and lead time.

Lubricant	UNIVERSAL JOINT
Size (Kg)	Code
1.0	50001
2.5	50002

Suitable for all types of push fit gravity pipe systems. We cannot guarantee the performance of the product if Naylor Lubricant is not used.

#### Sitework Equipment Draw Cord Description Code 220 Metre Coil 29264 500 Metre Drum 29191

Nominal 5kN Breaking Strength. 6mm cord.

Marker Tape		
Service	Colour	Code
Electric Cable	Yellow	34036
Water Main	Blue	34037
Gas Main	Yellow	34038
Telephone Cable	Green	34039
Foul Sewer	Red	34040
Street Lighting	Yellow	34041
365m Rolls.		·

## **MetroCoil Fittings**



OD (mm)	Colour	Code
105	Black	M68132

Connectors - Scotland			
OD (mm)	Colour	Code	
63	Black	M29343	
105	Black	M29345	

Reducers - Scotland		
OD (mm)	Colour	Code
105x63	Black	68008

# Metro Access Chambers



Naylor offer a complete range of chambers suitable for multiple applications, from light duty pedestrian to heavy duty trafficked environments.

Naylor access chambers are available in a range of load ratings making them suitable for a wide variety of industrial applications, in market sectors such as:

#### Market sectors

- Building
- Construction
- Highways
- Water
- Rail
- Traffic Signal & Street Lighting
- Ministry of Defence
- Agriculture
- Sports Specialist
- Bespoke



















# Metro Access Chambers



- Metro Access Chamber Light duty applications
- Metro Genus Access Chamber
  Heavy duty suitable for trafficked D400 applications

Naylor Range of Metro Access Chambers for multiple market sectors and applications



















## Metro Access Chamber

NAYLOR
PLASTICS
Made in the UK
Excellent Construction Products

The Naylor Modular Access Chambers systems are an easy to assemble, eco-friendly system, which can either be supplied flat packed or pre-assembled depending on the customer's preference.

Metro A	ccess Cl	nambers		000
Clear Opening (W) mm	Clear Opening (L) mm	Depth (D) mm	Pallet Qty.	Code
300	300	330	18	69224
300	450	330	18	69225
450	450	330	24	69226
450	600	330	18	69227
600	600	330	13	69228

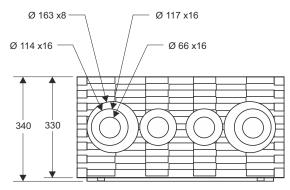
Larger sizes are available upon request. Supplied fully assembled or flat packed.

#### **Features**

- Panels quick and easy to assemble
- Interlock design at each corner
- Panels available from 300, 450 & 600mm
- Panels are 330mm deep, with locking features
- Panels are trepanned to take pipe from 63mm to 160mm
- Wide flange design, enables covers to fit onto top chamber ring

#### Benefits

- Manufactured from recycled Polypropylene
- External wall patterned, such that concrete surround will flow into voids
- Composite covers & frames available
- Adaptors available to suit 178mm pipe
- Chamber system used by many Local Authorities



Please refer to Technical Document for Installation Details











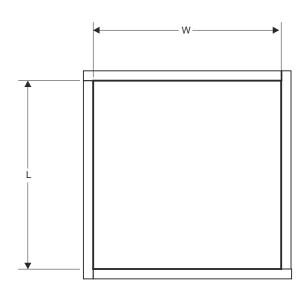






#### **Access Plate Packaging Details**

Plate Size mm	Pallet Qty.	Code
300	600	69220
450	400	69221
600	200	69222
900	200	69229
1200	150	69230



# Metro Genus Access Chamber




The Naylor Metro Genus access chamber has been designed to suit vertical loading environments up to and including D400, for a wide variety of underground chamber applications.

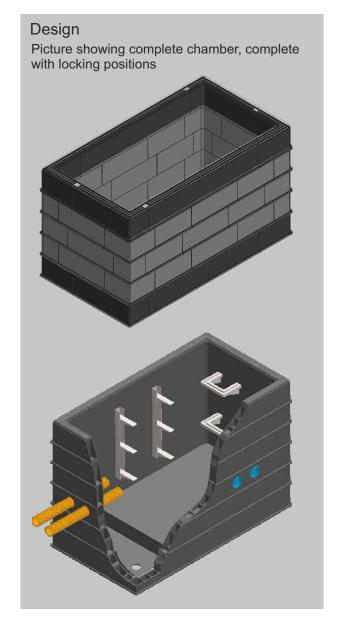
Naylor Metro Genus is a structured wall design and is available as pre-assembled riser to suit UK's generic chamber sizes starting from 300x300mm clear opening.

Constituent parts are manufactured from both Polypropylene (PP), and Glass Reinforced Polyester, which are fully interchangeable and quick to install regardless of chamber size with only 4 connector pegs required per chamber ring and no bolting required during the installation process.

#### **Applications**

- Highways
- Water Valve, metering & power supplies
- Ministry of Defence
- Power & Energy
- Bespoke Multiple ducting
- Building & Civil projects



















# Metro Genus Access Chamber



#### Features & Benefits

- Sizes available from 300x300mm upwards possible
- Lightweight
- Easy and quick to install versus traditional build
- Structured wall light weight design parts manufactured in both PP & GRP

- Flanges located on each chamber ring increases lateral load resistance
- Ribs to top surface of chamber ring wall provide a key for bedding material, prior to cover & frame installation
- PP and GRP Interchangeable

#### **MetroGenus**

Product Code	Description	Size (mm)
*69257	Metro Genus Access Box - PP Ring	300 x 300
*69258	Metro Genus Access Box - PP Ring	300 x 450
69241	Metro Genus Access Box - PP Ring	450 x 450
69242	Metro Genus Access Box - PP Ring	600 x 450
69243	Metro Genus Access Box - PP Ring	600 x 600
69244	Metro Genus Access Box - PP Ring	675 x 675
69245	Metro Genus Access Box - PP Ring	750 x 600
69246	Metro Genus Access Box - PP Ring	750 x 675
69273	Metro Genus Access Box - PP Ring	750 x 750
69264	Metro Genus Access Box - PP Ring	900 x 450
69247	Metro Genus Access Box - PP Ring	900 x 600
69266	Metro Genus Access Box - PP Ring	900 x 900
69248	Metro Genus Access Box - PP Ring	1000 x 1000
69249	Metro Genus Access Box - PP Ring	1200 x 600
69250	Metro Genus Access Box - PP Ring	1200 x 675
69267	Metro Genus Access Box - PP Ring	1200 x 900
69251	Metro Genus Access Box - PP Ring	1200 x 1200
69268	Metro Genus Access Box - PP Ring	1300 x 600
69252	Metro Genus Access Box - PP Ring	1300 x 850
69274	Metro Genus Access Box - PP Ring	1500 x 750
69253	Metro Genus Access Box - GRP Ring	1000 x 1000
69254	Metro Genus Access Box - GRP Ring	1200 x 600
69255	Metro Genus Access Box - GRP Ring	1300 x 850
69270	Metro Genus Access Box - GRP Ring	1500 x 750
69256	Metro Genus Access Box - GRP Ring	1500 x 1500

















# Covers and Frames

Composite and Galvanised



#### Features and Benefits

- Composite covers available with an integral anti-skid pattern on the surface, load rated to BS EN124 Class B125
- Composite Covers are black in colour and marked 'Naylor Drainage' with the legend 'Traffic Signals' or 'Street Lighting' where applicable
- Composite Covers have integral lifting keyholes and locking features available as standard
- A wide external frame flange enables easy fit onto Naylor Access Chambers
- A deep seated galvanised frame ensures flush fit to Naylor Access Chambers
- Covers available in all sizes to fit Naylor Metro Access Chambers
- Used by many Local Authorities
- Stocked as standard

etro Covers & Frames		
osite - Anti Slip		
Dimension (mm)	Code	
300x300	69128	
300x450	69129	
450x450	69127	
450x600	69126	
	69125	

#### Market sectors

- Building
- Construction
- Highways
- Water
- Rail
- Traffic Signal & Street Lighting
- Ministry of Defence
- Agriculture















# Land Drainage















#### Kitemarked Land Drainage

#### Perforated - Black

External Dia. (mm)	Length (m)	Colour	Pallet Qty.	Code
60*	50	Black	8	68202
60*	150	Black	5	68204
80*	25	Black	9	68301
80*	50	Black	7	68302
80*	100	Black	4	68303
100*	25	Black	7	68401
100*	50	Black	6	68402
100*	100	Black	4	68403
160*	50	Black	4	68502

Manufactured in 100% recycled HDPE. Kitemarked to BS 4962

#### **Unperforated - Black**

External Dia. (mm)	Length (m)	Colour	Pallet Qty.	Code
60*	150	Black	5	68214
80*	100	Black	4	68313
100*	100	Black	4	68413
160*	50	Black	4	68512

Manufactured in HDPE. \*Marked Naylor BS 4962

#### Agri-Drain Land Drainage

#### Perforated - Black

External Dia. (mm)	Length (m)	Colour	Pallet Qty.	Code
60	50	Black	8	68032
60	150	Black	5	68033
80	25	Black	9	68034
80	50	Black	7	68035
80	100	Black	4	68036
100	25	Black	7	68037
100	50	Black	6	68038
100	100	Black	4	68039
160	50	Black	4	68007
160†	35	Black	-	68094

Manufactured in 100% recycled HDPE. Manufactured in accordance with BS 4962. †Scotland only.

#### **Agri-Drain Land Drainage**

#### **Unperforated - Black**

External Dia. (mm)	Length (m)	Colour	Pallet Qty.	Code
60	50	Black	8	68042
60	150	Black	5	68043
80	50	Black	7	68053
80	100	Black	4	68049
100	25	Black	7	68050
100	50	Black	6	68044
100	100	Black	4	68045
160	50	Black	4	68009
160†	35	Black	-	68046

Manufactured in 100% recycled HDPE. Manufactured in accordance with BS 49626. †Scotland only.

#### Land Drainage Universal Fittings

#### Junctions

Description	Pack Qty.	Code
60/80/100 Multi Junction	50	68064
60/160 Multi Junction	10	68061

#### **Land Drainage Connectors**

- 1		
	External Dia. (mm)	Code
ĺ	60	68086
	80	68087
	100	68062
	160	68063

#### Land Drainage End Caps

External Dia. (mm)	Code
60	68090
80	68088
100	68091
160	68109

# Wrapped Land Drainage

Geotextile wrapped land drainage coil prevents ingress of very fine particles, such as sand and sediment, in appropriate soil conditions.

#### **Land Drainage**

#### Agri-Wrapped Land Drainage

Available in 80 and 100mm diameters in 50m lengths





# Crop Conditioning





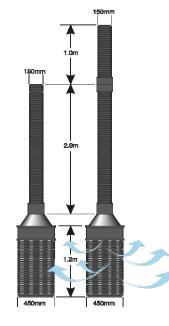
#### NaylorCOOL™

NaylorCOOL<sup>™</sup> is a modern, lightweight, robust and cost effective way of conditioning your on-floor stored crops. Manufactured from high density polyethylene, this high strength twinwall system has slots that allow airflow in line with DEFRA guidelines, eliminating moulds and bugs from your crops.

Reversible fans easily fitted to the top of the extension pipes.

#### Sold in packs of 4.

Description		Code
	Crop Conditioning Unit	74108
	150mm x 1m Crop Unit Extension Pipe	74105





Optional Extras Base Plate/Foot: 600x600mm for improved stability.

Crop Sock: Geotextile sock for perforated base unit to stop ingress of crop, ideal for use with oilseed rape.

For more info on the NaylorCOOL system, please contact our sales office on 01226 790591

# Naylor Environmental

Sustainable Drainage Systems (SuDS)



Hard and soft SuDS solutions for the construction and building industry

Naylor's Environmental division addresses the growing need for environmental products and SuDS solutions that have a sustainable element to them, using recycled materials where possible and all offering an improvement to the surrounding built environment. These include products for both soft & hard SuDS:





**HGVGrid** (75mm) Heavy Duty System

# Naylor Grass & Gravel Reinforcement Grids

Naylor's range of grids cover all aspects of creating Soft SuDS solutions to allow vehicular use of grass & gravel areas whilst still achieving a porous surface allowing natural drainage into the ground below in accordance with government guidelines.

Ideal for use in Park & Ride schemes, general & overflow parking areas and even HGV use dependant on the system chosen.

- AdPave 40mm grid for use up to heavy duty subject to restricted depth
- HGVGrid (75mm) for HGV loadings such as truck stops & turning areas



#### **AdPave**

(40mm) General Duty system

Naylor Aquavoid-Metro - Surface water attenuation and infiltration crates



The Naylor Aquavoid-Metro® storage crates provides an economic, versatile storage system for most uses. The standard Aquavoid-Metro® (400kN/m2)

Control Units to provide maintenance and inspection and can also be used to create silt routes through the system. The Aquavoid-Metro® is supported by Vortex Flow Controls, geotextiles and geomembranes.

- Stormwater Storage Crates to cater for both infiltration and attenuation:
- Vortex Flow Controls To control the flow of stormwater





The Naylor Enviroflow™ provides a unique solution for land drainage, ground stabilisation, green infrastructure and filtration solutions that are proven to be technically superior to traditional systems. Made from 100% recycled thermo-plastics, Enviroflow's products are permanent solutions that do not clog, are easy to install and handle, require little to no maintenance and are high strength and long lasting. Suitable for land drainage, water treatment, ground stabilisation, retention/detention, or permeable paving, Enviroflow™ has a solution for you.

Enviroflow, a non-clogging fully recycled high strength land drainage and filtration solution that is easy to install and handle and requires little to no maintenance.

## Naylor TechTurf™ Advanced grass reinforcement

Naylor's TechTurf™ is ideal for those needing a hardwearing grassed surfacing for their Soft SuDS solution without the visual aspect of a plastic grid. The TechTurf™ has been

and Filtration units



extensively tested and proven to be ideal for use in sports and amenity areas; access routes; airports and equestrian environments.

Different depths are available to suit the use (pedestrian vehicular or HGV use) and the system includes a reinforced rootzone and turf to complete the look.

- TechTurf<sup>TM</sup>, a reinforced root-zone grass system that creates a free draining natural grass surface with no visible grid structure, capable of taking vehicular traffic.
- Naylor's range of easily installed grass reinforcement rolls offer a convenient alternative to grid and rootzone reinforcement. The rolls of plastic mesh are simply rolled out and pinned into position and the grass allowed to grow through to create a loadbearing surface.



The Naylor Smart Sponge® is a unique hydrocarbon (oils) removal system designed to remove the oil and permanently bond it into the molecular structure of the material so it cannot be removed under any circumstances. The subsequent waste material can be recycled via a waste to energy facility.

- The Smart Sponge<sup>®</sup> is NOT a spill kit, Smart Sponge<sup>®</sup> applications are able to remove up to 95% of all oil contaminants present in stormwater run-off. The Smart Sponge<sup>®</sup> technology remains buoyant in calm or agitated water, allowing it to remain in place until fully saturated and resulting in no wasted product.
- Smart Sponge<sup>®</sup>, an innovative way of addressing hydrocarbon pollution. Also available as Plus to treat pathogens or as HM for Heavy Metals.

#### **Geotextiles & Membranes**

Our range of Geotextiles & membranes compliment our Aquavoid & Grid solutions.

GeoGrids of various grades for ground reinforcement and stabilisation.

Grass Protection, for overlaying grassed areas to allow vehicular loads.

Naylorweb, for embankment stabilisation and tree root protection.

# Environmenta

#### Naylor Environmental for Hard and Soft SuDs Solutions



## Naylor Grass & Gravel Reinforcement Grids



Size: 40mm (500 x 500 x 40mm)
Use: Heavy Duty
Strength 3.600kN/m2
Applications: Park & Ride, general
car parks, SuDs schemes & gravel
areas.
4 Grids/m²

Product No. Description		Pallet
65101	AdPave 40mm deep grid	120



Size: 75mm (600 x 600 x 75mm) Use: HGV Duty Strength: 10,000 kN/m² Applications: Emergency access routes, turning areas, laybys and Truck Stops. 2.77 Grids/m²

Product No.	Description	Pallet
65132	HGVGrid 75mm deep grid	180



White Demarcation Blocks 4 No to form a "Tee", 12 per parking bay 130 to form a disabled logo

Product No.	Description	Pallet
65120	AdPave White Markers - 40mm	100

## Naylor TechTurf™ Advanced grass reinforcement



Size: 100mm depth c/w Classic Turf Use: Heavy pedestrian Suitable for: Walkways, parks and heavily used pedestrian routes

Product No.	Description
65400	TechTurf™ 100mm - Heavy pedestrian



Size: 150mm depth c/w Classic Turf Use: Vehicular Suitable for: Car parks, sports and amenity surfaces, equestrian landing areas.

Product No.	Description
65401	TechTurf™ 150mm - Vehicular use



Size: 200mm depth c/w Classic Turf Use: Heavy Vehicular Suitable for: Emergency access routes, airport taxiways and emergency run off areas

Product No.	Description
65402	TechTurf™ 200mm - Emergency access

Naylor grass reinforcement rolls			
Prod. No.	Description	Suitability	
65550	Turfguard 450g (2m x 30m)	Lawn protection, light pedestrian	
65551	Turfguard 650g (2m x 30m)	Lawn protection, regular pedestrian	
65554	Grassroute 1000g (2m x 20m)	Overflow car parks, temporary access	
65555	Grassroute 1400g (2m x 20m)	Light commercial, caravans and 4 x 4s	
65556	Grassroute 1800g (2m x 20m)	Occasional HGV's & fire access routes	
65558	Grasstrack HD (1.9m x 20m)	Construction plant, car park & wheelchairs	
65560	Trackguard Panels (2.05m x 1.2m)	Re-usable grass protection for HGVs	



## Naylor Enviroflow™ Drainage and Filtration units



Size: 4mm (1000 x 220 x 48mm) Use: Land & bunker drainage Suitable for: Golf courses, sports arenas

Product No.	Description	Pallet
65300	Enviroflow Plank 4mm	152
65302	Enviroflow Filter box	1

#### **Enviroflow**™

Filter box



## Naylor Aquavoid-Metro <sup>™</sup> - Surface water attenuation and infiltration crates



Nominal crate size	1.2m (L) x 0.6m (W) x 0.3m (H)
Nominal base size	1.2m (L) x 0.6m (W) x 0.02m (H)
Coverage Rate	4.63 crates / m³
Volume of crates	0.216 m <sup>3</sup>
Capacity of crates	0.2063 m³ (void ratio 95.5%)
Volume of bases	0.0144 m³
Capacity of bases	0.0138 m³ (void ratio 95.5 %)
Weights	Crate 9.0 kg, Base 2.0 kg
Short Term Compressive Strength	400 kN/m² Vertical 85 kN/m² Lateral
Maximum Cover	2.5m
Minimum Cover	0.4m landscape, 0.6m Cars, 0.8m HGV

Product No.	Description	Qty
65230	Crates	1
65231	Bases	1
65233	Clips	100

#### **Accessories**

### Geotextiles, Geomembranes, Flange Adapters and Top Hats

Product No.	Description
65510	GT1900 non-woven 180g
65514	GT1200 non-woven 100g
65520	1.0mm HDPE geomembrane
65522	0.75mm HDPE geomembrane
65527	150mm Flange Adapter
65528	225mm Flange Adapter
65529	300mm Flange Adapter

## Naylor Vortex Flow Controls Surface water applications



To control the flow by diverting excess water into the Naylor Aquavoid attenuation system.
Required:
Outfow in I/s and head height.

Product No.	Description	Pallet
65220	Vortex Flow Control	1

#### Naylor Smart Sponge®

For more specialist applications we also offer: Smart Sponge<sup>®</sup> Plus - Pathogen removal Smart Sponge<sup>®</sup> HM - Heavy Metal polishing We have created a range of products to take advantage of Smart Sponge





Product No.	Description	Вох
66500	Smart Gully Adapters	12
66100	Ultra Urban Filters	1
66300	Passive Skimmers	40
66200	Line Skimmers	4
66402	Smart Filters	1
66400	Smart Brakes	1
66404	Smart Stops	1
66600	Smart Paks	4

## Deliveries



#### **Delivery Times**

All standard deliveries are made between the hours of 8am and 4pm unless advised at the time of order

Timed and out of hours deliveries are available for an extra charge.

#### **Delivery Discrepancies**

Claims for transit damage or shortage cannot be accepted unless advised within 72 hours of unloading by email to **queries@naylor.co.uk** 

Claims reported after 72 hours will not be accepted.

#### **Vehicle Waiting Time**

It is a condition of every delivery that when the vehicle reaches its destination, the customer shall unload promptly.

In the event of delays, a waiting time charge will apply as per our standard terms and conditions:-

If a vehicle is waiting in excess of 1 hour for the customer to commence unloading, the following charges will be added to the invoice:-

Part Loads: £50.00 / hour and part thereof Full Loads: £100.00 / hour and part thereof

Please see our website for a copy of our Terms & Conditions




















Vitrified clay drainage systems for open cut and trenchless installation.

Telephone: 01226 790591 Email: sales@naylor.co.uk Web: www.naylor.co.uk



#### **Environmental**

Hard and soft SuDs solutions for the construction and building industry. Telephone: 01226 794135

Email: environmental@naylor.co.uk

Web: www.naylor.co.uk



#### **Ventilation Ducting**

For exhaust or reversible systems.

Telephone: 01709 872574

Email: specialistplastics@naylor.co.uk

Web: www.naylor.co.uk



#### **Concrete Lintels**

Prestressed concrete lintels and precast concrete

products.

Telephone: 01226 320810 Email: lintels@naylor.co.uk Web: www.naylor.co.uk



#### **Concrete Panels**

Precast concrete structures for wall units, panels and holding tanks.

Telephone: 01226 320810

Email: whitesconcrete@naylor.co.uk

Web: www.naylor.co.uk



#### **Yorkshire Flowerpots**

Frostproof British made flowerpots. Telephone: 01226 794059

Email: info@naylor.co.uk

Web: www.yorkshireflowerpots.co.uk



NAYLOR DRAINAGE LIMITED CLOUGH GREEN, CAWTHORNE BARNSLEY

SOUTH YORKSHIRE, S75 4AD ENGLAND

OFF SEA ROAD, METHIL, LEVEN FIFE, KY8 3DE SCOTLAND TELEPHONE: 01226 790591 FACSIMILE: 01226 791531 EMAIL: SALES@NAYLOR.CO.UK WEB: WWW.NAYLOR.CO.UK

TELEPHONE: 01592 717900 FACSIMILE: 01592 717906 EMAIL: SALES@NAYLOR.CO.UK WEB: WWW.NAYLOR.CO.UK





HDPE premium twin wall carrier/filter drainage system.



#### N-Drain™

HDPE agricultural twin wall carrier/filter drainage system.



#### **Fabrications**

Bespoke comprehensive fabrication service.



#### **Land Drainage**

Singlewall corrugated land drainage pipe.



#### MetroDuct™

HDPE twin wall cable ducting.



#### **MetroBox**

Range of access chambers.



#### **Environmental**

Hard and soft SuDs solutions.

Naylor Industries plc more than 130 years of production and supply to the **Construction Industry** 

- Vitrified clay pipe systems for trench and trenchless installation
- Thermachem Chemical Drainage and Industrial Ceramics
- Band-Seal couplings for the repair of and connections into existing pipelines
- Plastic Land Drainage, Twinwall Ducting Systems and Access Boxes
- Yorkshire Flowerpots, a range of frostproof plant pots
- Concrete Pre-stressed lintels and pre-cast panels, retaing walls and tanks
- Specialist Plastics Bespoke extrusion of tubes and profiles for a variety of applications and Industries



**NAYLOR DRAINAGE** LIMITED

CLOUGH GREEN, CAWTHORNE **BARNSLEY** SOUTH YORKSHIRE, S75 4AD **ENGLAND** 

OFF SEA ROAD, METHIL, LEVEN FIFE, KY8 3DE SCOTLAND

TELEPHONE: 01226 790591 FACSIMILE: 01226 791531 EMAIL: SALES@NAYLOR.CO.UK WEB: WWW.NAYLOR.CO.UK

TELEPHONE: 01592 717900 FACSIMILE: 01592 717906 EMAIL: SALES@NAYLOR.CO.UK WEB: WWW.NAYLOR.CO.UK